#### **Project** Overview



#### **Public Safety Facility** and Master Plan

Monday, December 1st 2014







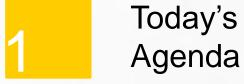
Clark Patterson Lee DESIGN PROFESSIONALS

#### Clark Patterson Lee

Suite 201 Suwanee, Georgia 30024 800.274.9000 www.clarkpatterson.com

#### Today's Agenda





Project Overview



Next Steps

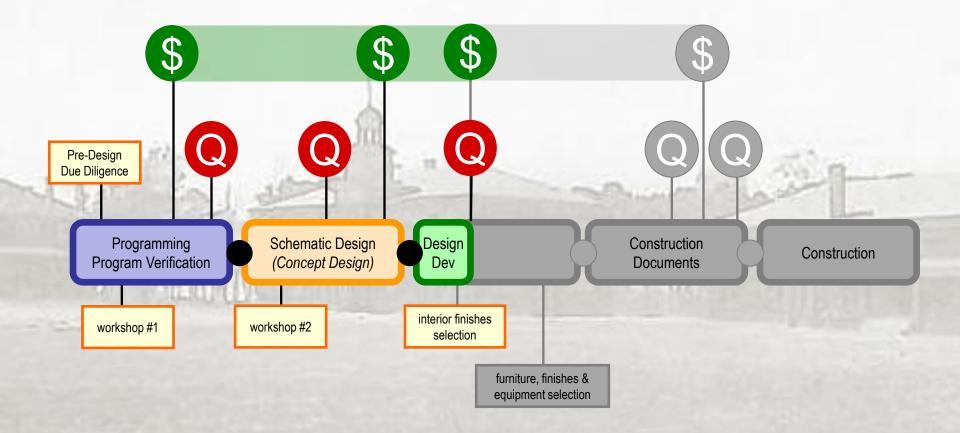






#### Project Overview





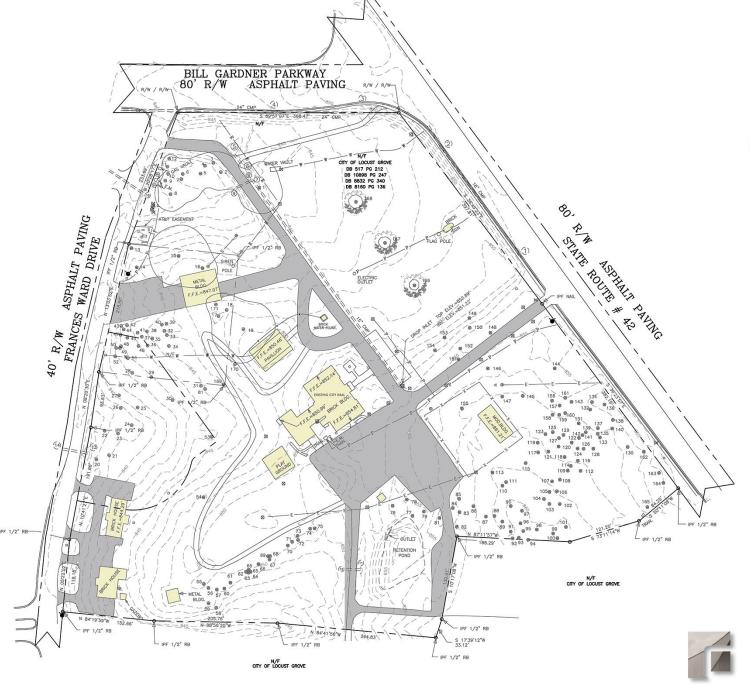




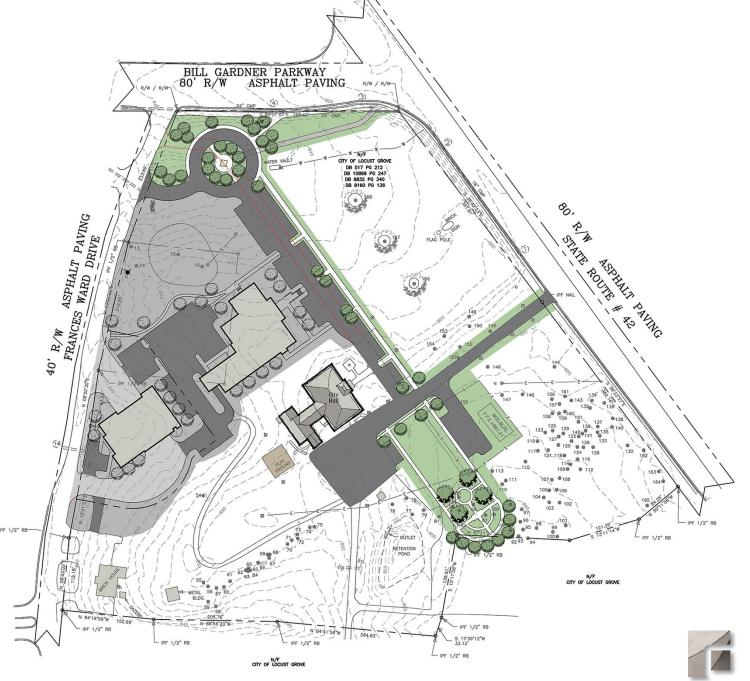
#### Master Plan Overview

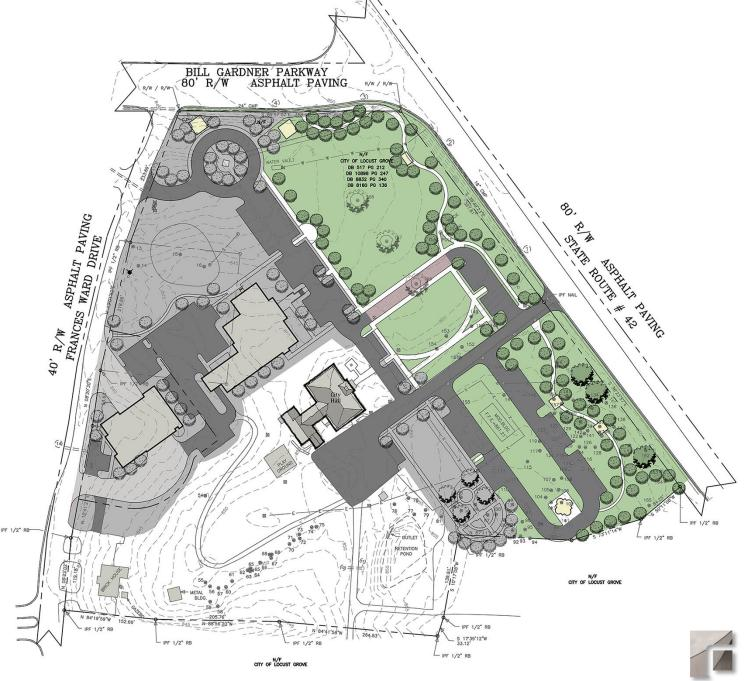




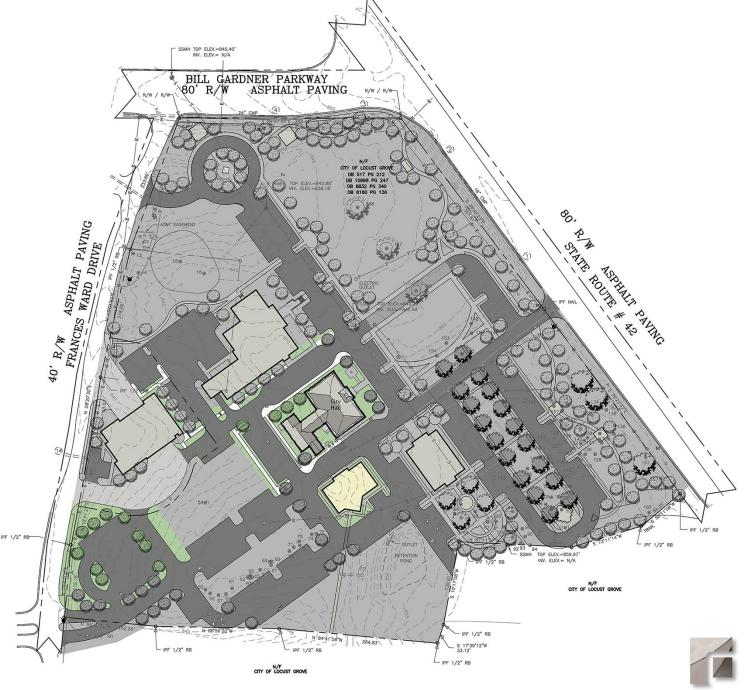


Clark Patterson Lee









Clark Patterson Lee











# 2024 Population Estimates

# Vision ONE GTC TREGION

### Mission

Foster thriving communities for all within the Atlanta region through collaborative, data-informed planning and investments.

#### Values

**Excellence | Integrity | Equity** 

#### Goals



**Healthy, safe, livable communities** in the Atlanta Metro area.



**Strategic investments** in people, infrastructure, mobility, and preserving natural resources.



Regional services delivered with **operational excellence** and **efficiency**.



**Diverse stakeholders engage** and take a regional approach to solve local issues.



A competitive economy that is inclusive, innovative, and resilient.





# The Highlights

- Intelligence The 11-county Atlanta region is now home to 5,221,074 residents as of April 1, 2024, up 62,700 new residents since April 1, 2023. This represents a moderate slowing of regional population growth compared to the 66,730 increase in 2022-23, but still trails the average annual increase of 68,245 in the 2010s.
- The slight downtick of growth 2023-24 reflects a combined slowdown in permit activity and moderating yet solid growth in our job base. Housing demand remains very high with supply low and prices high, acting as a brake on population growth. Single-family permits remain constrained compared to the historical averages, and multifamily permit levels dropped off 2023-2024, compared to strong increase in the prior year.
- From 2023 to 2024, **Fulton added 17,400 new residents**, the largest single-year numeric increase in the region. Next were Gwinnett with 14,900 new residents, Cobb with 6,700 new residents, and Cherokee with 5,400 new residents.
- The City of Atlanta continued to set the pace in the leading county of Fulton with a net increase of 10,800. Growth did ease somewhat from the record-high levels (14,300) of 2022-23.
- ▶ Cherokee County led the region in percentage increase 2023-24, at 1.9 percent (though down from 2.5 percent the prior year). Henry follows at 1.8, with Forsyth, Fulton, and Douglas following at 1.6. The 2023-24 growth rate in Douglas is notable, compared to 2022-23's 0.9% increase.
- In 2023, there were **28,595** new residential building permits in the **11-county region**, which was a decrease of nearly 7,500 permits from 2022 calendar year totals of 36,074. Current building permit activity for the 11-county region remains lower than pre-Great Recession permit levels and fell back below the 1980-2023 average annual level of 33,430.



# The Estimates: 2024 ARC Population


	1980	1990	2000	2010	2020	2023	2024	Average Annual Change, 1980-2010	Average Annual Change, 2010-2020	Average Annual Change, 2020-2024
Atlanta Region	1,924,140	2,601,883	3,527,779	4,283,261	4,967,514	5,158,374	5,221,074	78,637	68,425	63,390
Cherokee	51,699	91,000	141,903	214,346	266,620	286,960	292,360	5,422	5,227	6,435
Clayton	150,357	184,100	236,517	259,424	297,595	303,315	304,215	3,636	3,817	1,655
Cobb	297,718	453,400	607,751	688,078	766,149	785,349	792,049	13,012	7,807	6,475
DeKalb	483,024	553,800	665,865	691,893	764,382	779,442	783,442	6,962	7,249	4,765
Douglas	54,573	71,700	92,174	132,403	144,237	150,697	153,097	2,594	1,183	2,215
Fayette	29,043	62,800	91,263	106,567	119,194	124,284	125,384	2,584	1,263	1,548
Forsyth	27,958	44,083	98,400	175,511	251,283	270,833	275,233	4,918	7,577	5,988
Fulton	589,904	670,800	816,006	920,581	1,066,710	1,105,670	1,123,070	11,023	14,613	14,090
Gwinnett	166,808	356,500	588,448	805,321	957,062	997,212	1,012,112	21,284	15,174	13,763
Henry	36,309	59,200	119,341	203,922	240,712	257,802	262,552	5,587	3,679	5,460
Rockdale	36,747	54,500	70,111	85,215	93,570	96,810	97,560	1,616	836	998
City of Atlanta	424,922	415,200	416,474	420,003	498,715	521,315	532,115	(164)	7,871	8,350

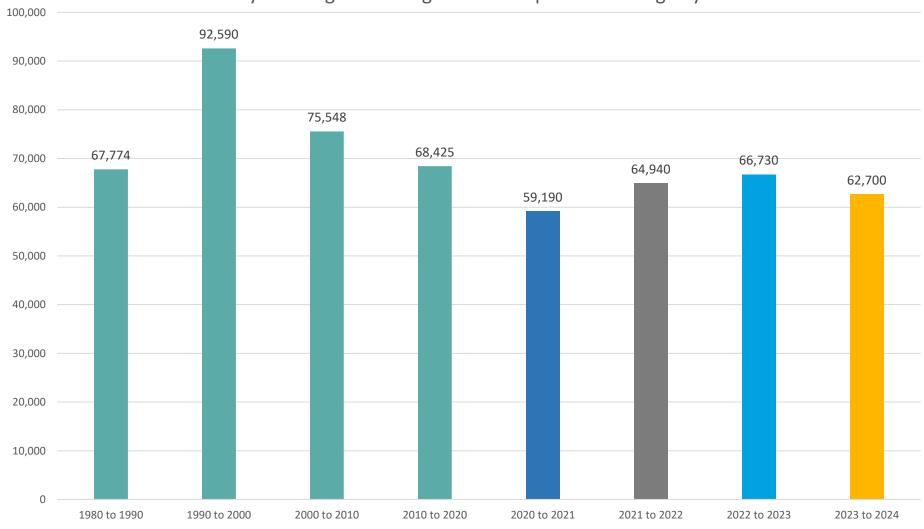


Average annual population change for the region is still at healthy levels, but is a little below the typical growth of the 2010s, and further behind the 30-year average of 1980-2010, which was heavily influenced by the very strong average increase in the 1990s.



# Some Background: Historical Estimates





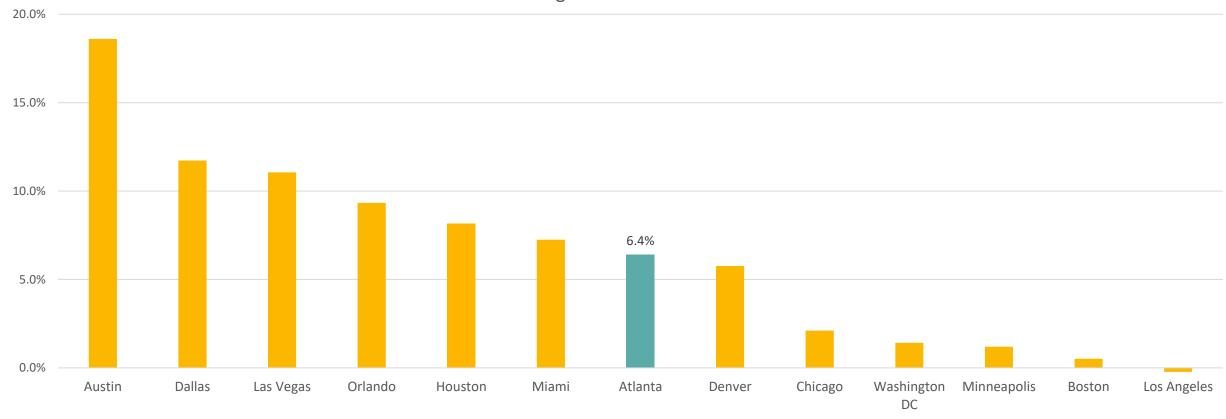


The increase of 2023 to 2024, while lagging slightly the growth since 2021, is still reflective of a pandemic bounceback. Growth in the 1990s(stimulated by the Olympics run-up and aftermath) set a "bar" that is not likely to be repeated.



#### The Supporting Facts: Jobs Recovery From Pandemic (Feb 2020 – May 2024)





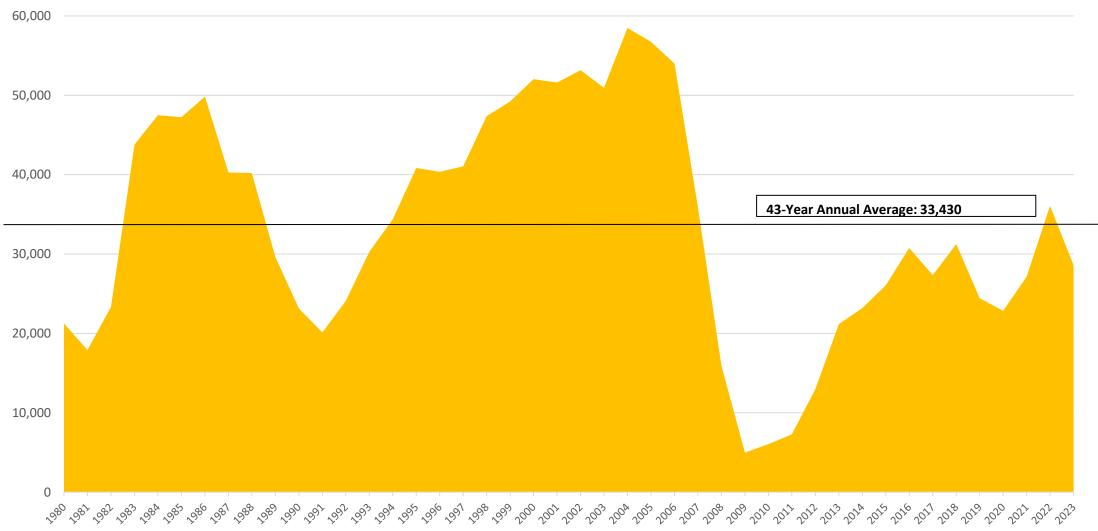
-5.0%



Job change is a co-indicator of population growth, and it slowed thuis past year. The Atlanta job base economy had fully recovered from the early pandemic "crash" by late 2021. By 2023, jobs had increased 5.3% from a February 2020 benchmark. Atlanta then ranked fifth among the selected peer regions shown above. By 2024, the rate of change had ticked up only to 6.4% and the relayive rank had fallen to 7<sup>th</sup>.



## The Supporting Facts: Building Permits – Long View

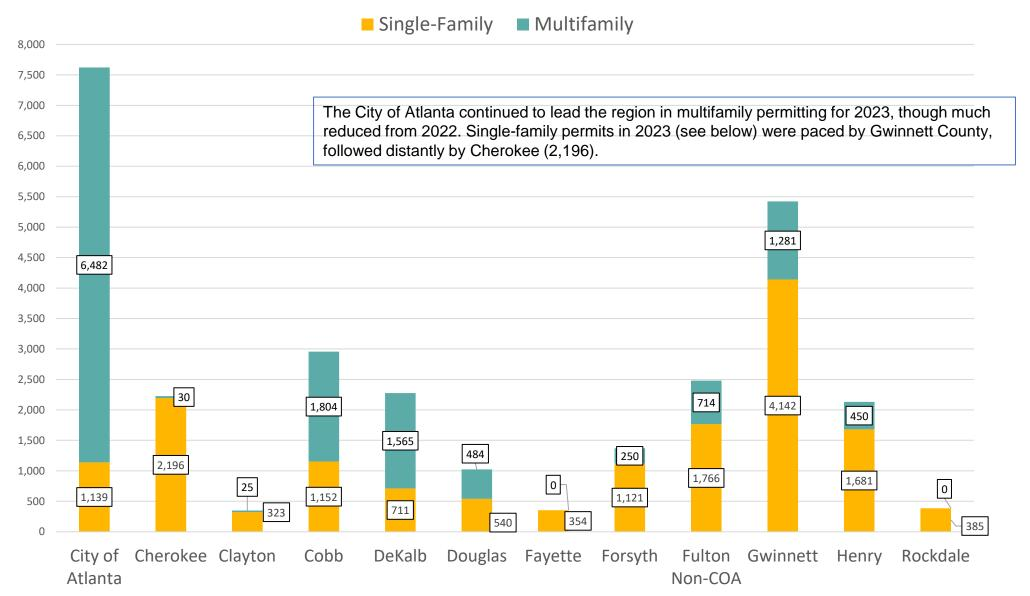


Permits fell back to under 29,000 in 2023 for a drop of 7,500 from 2022 levels. 2022 had marked the first year since 2005 that the annual increase exceeded the long-term average (1980-2023).





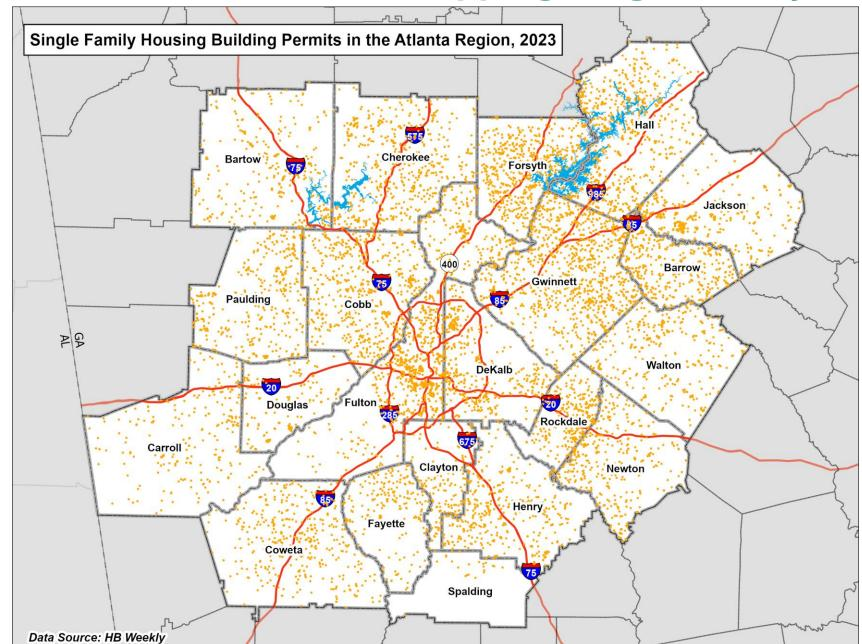
## The Supporting Facts: Building Permits – Last Year (2023)







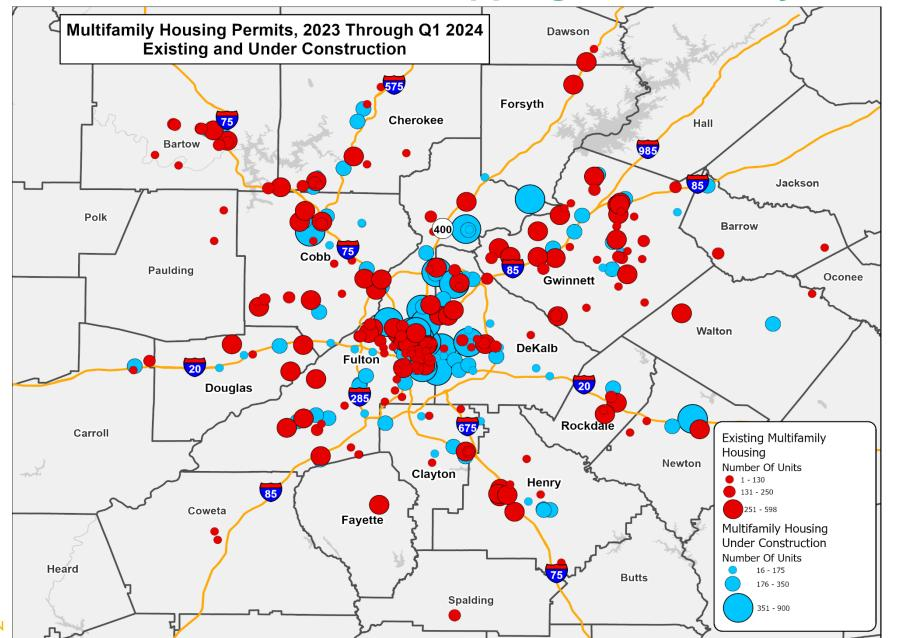
#### The "Good To Have" Information: Mapping Single-Family Permits

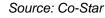






## The "Good To Have" Information: Mapping Multi-Family Units









Project ID	Short Description	Project Manager Name	Project Sponsor	City	Concept Text	Congressional District (Multi- value)	Districts (Multi- value)	Phase Code	Program Year (If project is outside current STIP, please add that to columns	MPO (Multi- value)	Lump Sum Year	Counties (Multi value)	General Project Status Update	On target for next approved program fiscal year (ROW or CST)	Next Milestone	Detail Project Status Update
									2017			Henry				
									2020			Henry				
								DE	2021	Atlanta TMA		Henry				
								PE	2027	Atlanta TMA		Henry				
								ROW		Atlanta						
								ROW	Outside the STIP	Atlanta		Henry				
								SCP	2015	Atlanta		Henry				
	SR 42 FROM DOWNTOWN							UTL	Outside the STIP Outside the STIP	Atlanta		Henry				Project is on schedule. The project team just completed VE
0007855	MCDONOUGH TO SR 138	G.		McDonough	WIDEN & RECONST	010, 013	3	CS1	Outside the 311F	TIVIA		Henry	In Preliminary Design Phase	Yes	PFPR	Study and the responses have been submitted for approval.  The team is working towards requesting PFPR in Q3 2025.
								CST	2027	Atlanta		Henry				
								CSI	2027			нешу				
								PE	2016	Atlanta TMA		Henry				
								ROW	2024	Atlanta		Henry				Project is behind schedule due to delay in NTP for Preliminary
								ROW	2024	Atlanta		Henry				Design Task Order. Project team is working towards a Supplemental PFPR in Q1 2025. Early acquisition of SW Parcel
	SR 155 FROM I-75 TO									Atlanta						at Intersection of SR 155 and SR 42 is underway. The schedule is anticipated to be modified to reflect a ROW
0007856	SR 42/US 23	Vincent	GDOT	Not City	WIDEN & RECONST	010	3	UTL	2027	Atlanta		Henry	In Preliminary Design Phase	Yes	PFPR	Authorization in Q2 2025 and a MGMT Let in Q3 2027.
								PE		Atlanta		Henry				
								ROW		Atlanta		Henry				
								SCP		Atlanta		Henry				
	WESTERN PARALLEL															
	CONNECTOR FM HUDSON BRIDGE TO									Atlanta			CST Funding Auth. And Working towards			Project Let to construction on May 17, 2024. Award deferred. ROW certified on 6/26/2024. House on relocation parcel
0014482	JONESBORO RD	Antoniette K	GDOT	Not City	NL 4U(MED 18)	013	3	UTL		Atlanta		Henry	NTP to Contractor	Yes	NTP to Contractor	should be demolished by 6/28/2024.
								CST PE	2025	Atlanta		Henry				
								ROW		Atlanta		Henry				
								NO VV	2023			. icin y				
	SR 81 FROM E OF SR															Project is behind schedule. The project team is working to

	81 WE TO E OF CR	Marsh, Shanda	Henry						Atlanta			In Final Design Phase with ROW			recover by the FFPR request in Q4 2024. Local ROW
0015089			County	McDonough	WIDEN & RECONST	010	3 UTL	2025	TMA		Henry	acquisition in progress	Yes	FFPR	acquisition is behind schedule for this project.
									Atlanta						
							CST	2025	TMA Atlanta		Henry				
							PE	2017	7 TMA		Henry				
									Atlanta		,				
							ROW	2020	TMA		Henry				
0015090	ROCK QUARRY ROAD FROM EAGLES LANDING PKWY TO SR 42/SR 138		Henry County	Not City	WIDEN & RECONST	013	3 UTL	2025	Atlanta 5 TMA		Henry	Final Design	Yes	Construction Authorization	Project is at risk for MGMT Let in Q3 2024. Locals are finalizing environmental and wall design coordination to lead to Environmental Certification and CST Authorization. ROW certified.
	,								Atlanta						
							CST	Outside the STIF			Henry				
									Atlanta						
							PE	2026	TMA Atlanta		Henry				
							ROW	Outside the STIF			Henry				
									Atlanta						
	SR 155 FM I-75 TO						SCP	2022	2 TMA		Henry				
	HAMPTON-LOCUST	Hamilton,							Atlanta						
0015394	GROVE RD/BILL GARDNER PKWY	Michael Vincent	GDOT	Not City	WIDENING	010	3 UTL	Outside the STIF			Henry	Concept Development in Progress	Yes	Concept Report Submission	Project is on schedule for Concept Report Submission in Q3 2025. Environmental and Database Survey are underway.
0013284	GARDINER FRWT	VIIICEIIC	GDOT	Not City	WIDENING	010	3				,	Concept Development in Frogress	res	Concept Report Submission	2023. Environmental and Database Survey are underway.
							CST		Atlanta TMA	2025	Henry				
							CST		Atlanta	2023	TIETHY				
							PE		TMA	2017	Henry				
	SR 81 @ CR 204/NEW								Atlanta						Project is on schedule for the August 2024 MGMT Let. Final
0015689		Smith, Susan	GDOT	Not City	ROUNDABOUT	003	3 ROW		TMA	2023	Henry	Final Design	Yes	Construction Authorization	Plans package submitted to CBA on 6/7/24.
									Atlanta						
							CST	2025	TMA		Henry				
	SR 20 @ CS						PE	2010	Atlanta TMA		Henry				Project is on schedule. City of McDonough's updated utility
	992/MCGARITY ROAD						FE	2010	Atlanta		пешу				relocation plans are under review by the State Utilities Office.
	& CS						ROW	2021	1 TMA		Henry				Awaiting signoff before design can incorporate 44-series
	608/LAWRENCEVILLE	Dedmon,							Atlanta			In Final Design Phase with ROW			plans ahead of the anticipated final plans submittal in
0015916	STREET	Dawn	GDOT	McDonough	ROUNDABOUT	010	3 UTL	2025	TMA		Henry	acquisition in progress	Yes	Construction Authorization	September 2024.
0017770	SR 42 FROM MLK JR BLVD TO MARKETPLACE BLVD - SCOPING ONLY	Akins, Justin	GDOT	Locust Grove	WIDEN & RECONST	003	3 SCP	2023	Atlanta 1 TMA		Henry	Concept Development in Progress	Yes	Concept Report Submission	Project is on schedule. The project team is reviewing additional alternatives per GDOT management direction. Scoping for Concept Development task order is underway.
									Atlanta						
							CST	Outside the STIF	TMA Atlanta		Henry				
							PE	2024	4 TMA		Henry				
								202							
0019638	SR 81 FROM CR 651/KEYS FERRY ROAD TO CR 371/BETHANY ROAD		Henry County	Not City	WIDEN & RECONST	010	3 ROW	2027	Atlanta 7 TMA		Henry	Procurement Underway	Yes	Concept Report Submission	Henry County is working to procure local consultant services. Henry County has selected their design consultant and will begin negotiations in June 2024. GDOT PM will start schedule development activities once the local consultant receives NTP.
_	CR 1175/MILL ROAD FROM JONESBORO														Project is on schedule. Henry County is working to procure local consultant services. Henry County has selected their design consultant and plans to present the contract to the
004000	ROAD TO SR 81-	Alvina / ···	Henry	N-4 CV	CCODING	002.042	2		Atlanta			Day a construction of the day	-	Consent Bourset Culturalisation	Henry County Board of Commissioners in June 2024 for
0019800	SCOPING ONLY	Akins, Justin	County	Not City	SCOPING	003, 013	3 SCP	2023	TMA		Henry	Procurement Underway	Yes	Concept Report Submission	approval.

#### Legend for Acronyms

- •A3M-Avoidance & Minimization Measures Meeting
- •BL- Baseline
- •BFI- Bridge foundation Investigation
- •Corrected FFPR Corrected Final Field Plan Review
- •CR Concept Report
- $\bullet \mathsf{CST}-\mathsf{Construction}$
- •DP&S GDOT Design Policy & Support
- •FFPR Final Field Plan Review (meeting to review final design construction plans)
- •FHWA Federal Highway Administration
- •FY Fiscal Year
- •IFFPR Interim Field Plan Review
- •L & D- Location and Design
- •Let Bid Opening
- •NTP Notice to Proceed
- •P6 Primavera (GDOT's scheduling software)
- •PCRF Project Change Request Form
- •PFA Project Framework Agreement
- •PFPR Preliminary Field Plan Review (meeting to review preliminary design construction plans)
- •PIOH Public Information Open House
- •PM Project Manager
- •PS&E Plans, Specifications, and Estimate
- •PTIP Project Team Initiation Process
- •PXP-Project Execution Plan
- •Resource ID Resource Identification
- •ROW Right of Way
- •SFFPR Supplemental Final Field Plan Review
- •TO Task Order
- •UTL Utilities
- •WFI- Wall foundation Investigation